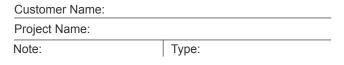
LRS SERIES Outdoor Lighting

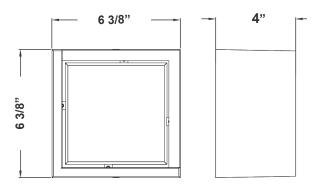
LRS-H-MCT-C90-WH





LED architectural wall light with dual lens is ideal for commercial and residential outdoor, vanity, and indoor lighting.





6 3/4"(L) x 6 3/4"(W) x 4"(H)

Features

- Back plate: Die-cast aluminum
- Dual Polycarbonate Lens

- 7-Year Warranty
- Multi CCT Switch is Inside Fixture

Technical Specifications

Electrical:

Voltage: 120-277VAC 60Hz

Wattage: 12WPower Factor: >0.90Efficacy: 54 LPW

Mechanical:

- Back plate: Die-Cast Aluminum with Mounting/Gasket Installed
- Dual Polycarbonate Lens
- Operating Temperature: -4°F to 104°F
- Wet Location
- 7-Year Warranty
- IP44

Lighting:

- Total Lumens: 650LM
- Color Temperatures: 3000K/ 4000K/ 5000K
- Color Rendering Index: CRI ≥ 90
- Beam Angle: 90° x 110°
 Rated life: 70,000 Hrs

Applications:

• Ideal for general site lighting, loading docks, doorway, pathway and parking areas.

Other Models:

• 12W | 650LM | LRS-H-MCT-C90-BK

• 12W | 650LM | LRS-H-MCT-C90-MGBR



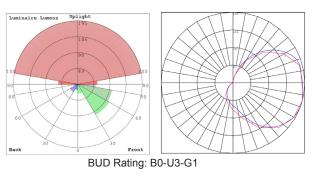


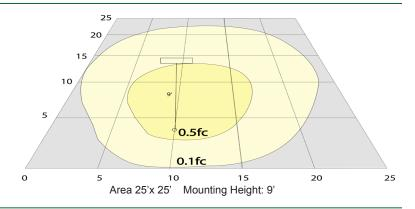






Photometrics: LRS-H-MCT-C90-WH





Other Views:







Side View

Front View

Back View

Performance Table: LRS-H-MCT-C90-WH

MODEL NO.	Wattage	Voltage	Lumens	Color Temp.	BUG Rating	LPW
LRS-H-MCT-C90-WH	12W	120~277V	650LM	3000K 4000K 5000K	B0-U3-G1	54

Sample Ordering

Model			Co	olor Temp).	CRI	Housing	
	LRS	Н		MCT	_	C90	_	WH

Other Models:





LRS-H-MCT-C90-BK





